DCM-752/751B H-OS



DCM-752/751BAH-OS Item # 13291

SANITARY CUBELET ICE MACHINE/DISPENSER

WxDxH 341/16" x 281/2" x 481/16"

> SD-750 34" x 28" x 323/4"

Ice Machine Shipping Dimensions 393/4" x 321/2" x 531/2"

DCM-752BAH-OS

Air-Cooled Shown with optional SD-750 Stand

DCM-751BWH-OS Water-Cooled

Hands-free sensor designed for use with opaque containers. Not intended for outdoor use - avoid placement in direct sunlight.

Touchless operation









Features

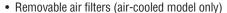
- Durable stainless steel exterior
- ► Advanced CleanCycle24[™] design 📆



- Stainless steel auger with greaseless bearing
- Up to 782 lbs. of ice production per 24 hours
- Built-in storage capacity of 3.2ft³/95 lbs.*
- · 2-second flush cycle every hour
- · Easy to chew, Cubelet ice
- Self-contained design reducing opportunities for cross contamination
- Flush cycle removes sediment for cleaner ice
- Protected by H-GUARD Plus GUARD

 GUARD

 -Antimicrobial Agent



- · Dispenses ice and water
- · R-404A Refrigerant

Warranty:

3 Year Parts & Labor on entire machine.

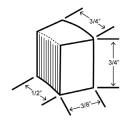
5 Year Parts on Compressor; air-cooled condenser coil.
Valid in United States, Canada, Puerto Rico and U.S. Territories. Contact factory for warranty in other countries.

*Rated in accordance with AHRI Standard 820(I-P). Capacity based on 100% of total volume x 30 lb/ft3 average density of ice.

			ICE PRODUCTION		WATER USAGE		ELECTRICAL							
	Condenser	Model			Potable Gal. per 100 lbs. 90°/ 70°F	Condenser Gal. per 100 lbs. 90°/ 70°F	kWh Used per 100 lbs. 90°/ 70°F	Max. Fuse Size or HACR Circuit Breaker	Amperage	Voltage	Circuit Wires (including ground)	Heat Rejection BTU/hr.	Refrigerant Charge Amount	Net / Ship Weight (lbs.)
	Air-Cooled	DCM-752BAH-OS	708	576	12.0	N/A	5.10	20A	13A	115V/60/1	3	6,900	1 lb. 10 oz.	300 / 345
	Water-Cooled	DCM-751BWH-0S	782	678	12.0	96	4.76	20A	18.9A	115V/60/1	3	7,600	1 lb. 6 oz.	300 / 345

Cubelet Dimensions*

CERTIFIED.



* approximate size in inches, image not to scale

Operating Limits

· Ambient Temp Range 45 - 100°F Water Temp Range 45 - 90°F · Water Pressure 10 - 113 PSIG

· Voltage Range 104 - 127V

Service

· Allow 6" (15 cm) clearance at rear and sides for proper air circulation and ease of maintenance/ service should they be required. Allow 24" (61 cm) clearance at top to allow for removal of the auger

Not intended for outdoor use - avoid placement in direct sunlight

Plumbing

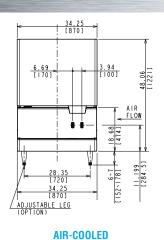
- Icemaker Water Supply Line: Min. 1/4" Nominal ID Copper Water **Tubing or Equivalent**
- Icemaker Drain Line: Min. 3/4" Nominal ID Hard Pipe or Equivalent Water-Cooled Model (Lines Must Be Independent of Icemaker)
- Condenser Water Supply Line: Min. 1/4" Nominal ID Copper Water **Tubing or Equivalent**
- Condenser Drain/Return Line: Min. 1/4" Nominal ID Hard Pipe (open drain system) or Copper Water Tubing (closed loop system) or Equivalent

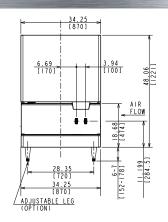
Water Filter

Please refer to water filter specification sheet for recommendations. Hoshizaki reserves the right to change specifications without notice.

OPTI-SERVE SERIES SANITARY CUBELET ICE MACHINE/DISPENSER



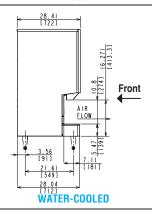


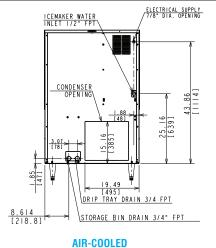


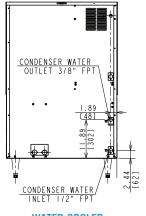
inch [mm]

WATER-COOLED

28.41 (722) Front 3.56 (91) (21.61 (549) 28.04 AIR-COOLED







WATER-COOLED

